

GMT MONTHLY MEMBERSHIP PROGRESS REPORT

Results as of: 2/28/2018

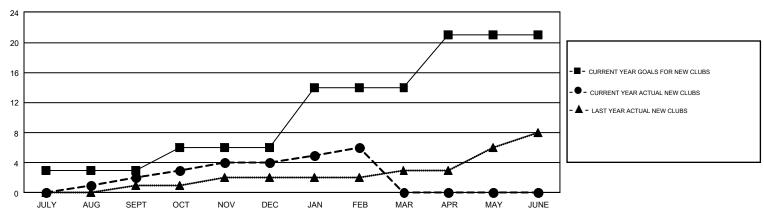
GMT Constitutional Area 7, Group A

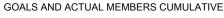
GMT: ANN ELDRIDGE

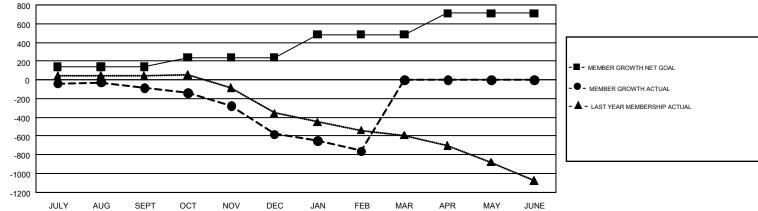
REPORT DOES NOT INCLUDE CLUBS IN UNDISTRICTED AREAS.

Clubs				Members				
	RESULTS FO	R 2017-2018		RESULTS FOR 2017-2018				
QUARTER	NEW CLUB GOAL	NEW CLUBS	DROPPED CLUBS	QUARTER	MEMBER GROWTH NET GOAL	MEMBER GROWTH ACTUAL	DROPPED MEMBERS ACTUAL (including transfers)	
JULY/AUG/SEPT	3	2	7	JULY/AUG/SEPT	139	855	812	
OCT/NOV/DEC	3	2	6	OCT/NOV/DEC	100	650	1,041	
JAN/FEB/MAR	8	2	6	JAN/FEB/MAR	246	434	549	
APR/MAY/JUNE	7	0	0	APR/MAY/JUNE	226	0	0	

GOALS AND ACTUAL NEW CLUBS CUMULATIVE







DROPPED CLUBS: 19		598 CLUBS OF 1,221 ADDED 1 OR MORE NEW MEMBERS	GENDER DISTRIBUTION MALE 16,987 (66.76%)		
DROPPED MEMBERS			FEMALE	8,457 (33.24%)	
DECEASED	192	CLICK HERE FOR CUMULATIVE	TOTAL FAMILY UNIT MEMBERS		4,283
CLUB CANCELLED 10 OTHER 2,200		MEMBERSHIP DATA	FAMILY MEMBERS PAYING HALF DUES		
					2,170
TOTAL	2,402				